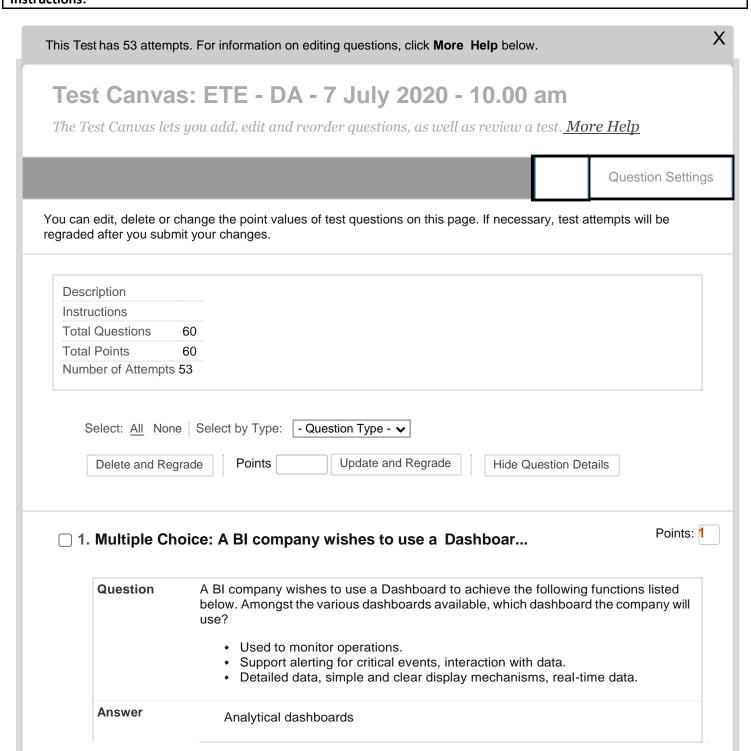
Name:		LIDEC	
Enrolment N	o:	UPES	
	UN	IVERSITY OF PETROLEUM AND ENERGY STUDIES	
		End Semester Examination, May 2020	
Course:	Descriptive Analytics for	Oil and Gas	Semester: VI
Course Code	: CSOG 3003		Time: 2 hrs
Programme:	B.Tech (CSE+OGI)		Max. Marks: 60
Instructions	-		



http

Operational dashboards

Strategic dashboards

Question	ice: Q1: This represents the part of Data Ware This represents the part of Data Warehouse and is an area of storage where high
Question	skilled users can import and manipulate large volumes of data.
Answer	Data Mart
	Sandbox
	Data Cube
	Data Store
tiple Choice	Granularity is usually used to charac Granularity is usually used to characterize the scale of detail in a set of data. The granularity of the fact represents the of detail at which it is recorded.
	Granularity is usually used to characterize the scale of detail in a set of data. The granularity of the fact represents theof detail at which it is recorded.
Question	Granularity is usually used to characterize the scale of detail in a set of data. The
Question	Granularity is usually used to characterize the scale of detail in a set of data. The granularity of the fact represents theof detail at which it is recorded.
Question	Granularity is usually used to characterize the scale of detail in a set of data. The granularity of the fact represents theof detail at which it is recorded. Transformation
Question	Granularity is usually used to characterize the scale of detail in a set of data. The granularity of the fact represents theof detail at which it is recorded. Transformation Summarization
Question	Granularity is usually used to characterize the scale of detail in a set of data. The granularity of the fact represents theof detail at which it is recorded. Transformation Summarization Level

	 This tool focusses on the following points given below. Identify the tool. Also called as Adhoc Query Tools Allow business users to access data source without writing SQL.
	 Allow business users to access data source without writing SQL. Hides the complexity of DB from Business Users Helps in Decision Making and Administration
Answer	NoSql
	Susiness Query
	Business Metric
	OLAP
. Multiple Ch	noice: This OLAP server for the Datawarehous
Question	This OLAP server for the Datawarehouse has the following features listed below Identify the server
	 Uses extended-relational DBMS - to store and manage data Analyze large volumes of data across multiple dimensions Servers are highly scalable. i.e. Better scalability Query performance is poor
	query perfermance le peer
Answer	✓ ROLAP
Answer	
Answer	▼ ROLAP
Answer	▼ ROLAP MOLAP
	✓ ROLAP MOLAP HOLAP
. Multiple Ch	MOLAP HOLAP BOTH 1 AND 2 hoice: In 3 tier Data warehouse architecture F In 3 tier Data warehouse architecture the various tiers are Top, Middle a

Answer	Top Tier
	Sottom Tier
	Middle Tier
	None of above
☐ 5. Multiple Cł	noice: Identify the proper schema used for C Points:
Question	Identify the proper schema used for Conceptual Modeling of Data Warehouses from the details listed below
	 It is an extension of a Star Schema, and it adds additional dimensions. Hierarchies are divided into separate tables. One fact table surrounded by dimension table which are in turn surrounded by dimension table The dimension tables are normalized which splits data into additional tables.
Answer	Galaxy Schema
	Star Schema
	Snowflake Schema
	None of above
6. Multiple Ch	noice: First American Corp was a bank that s Points:
Question	First American Corp was a bank that suffered a lot in their business. To overcome the issue, New management team was brought to cut costs and stop bleeding. The team utilized a strategy enabled by a Data Warehouse and BI. The strategy resolved the issue and the bank restarted functioning well. Which strategy did the team use?
Answer	Customer intimacy strategy
	Customer relationship strategy
	Customer detection strategy

Multiple Ch	noice: A business company wanted to go for i
Question	A business company wanted to go for improved data-driven decision making. The achieved this by merging business intelligence software with other tools, which included social media tools and Web 2.0 technologies. Which BI the company has selected to achieve the above-mentioned goal?
Answer	Real Time BI
	Mobile and Disconnected BI
	All of above
Multiple C	These are powerful tools or techniques widely used to study complex data in real on DB. It also helps managers to study data from different perspectives, explore in
-	
Question	on DB. It also helps managers to study data from different perspectives, explore discover hidden info.
Question	on DB. It also helps managers to study data from different perspectives, explore discover hidden info. OLAP techniques
Question	on DB. It also helps managers to study data from different perspectives, explore discover hidden info. OLAP techniques ETL Tools
Question	on DB. It also helps managers to study data from different perspectives, explore discover hidden info. OLAP techniques ETL Tools Data Mining Query and Report Tools
Question	on DB. It also helps managers to study data from different perspectives, explore discover hidden info. OLAP techniques ETL Tools Data Mining Query and Report Tools
Question Answer Multiple C	on DB. It also helps managers to study data from different perspectives, explore discover hidden info. OLAP techniques ETL Tools Data Mining Query and Report Tools Choice: Which analysis collect, analyze and r P Which analysis collect, analyze and report aggregate data about which pages we

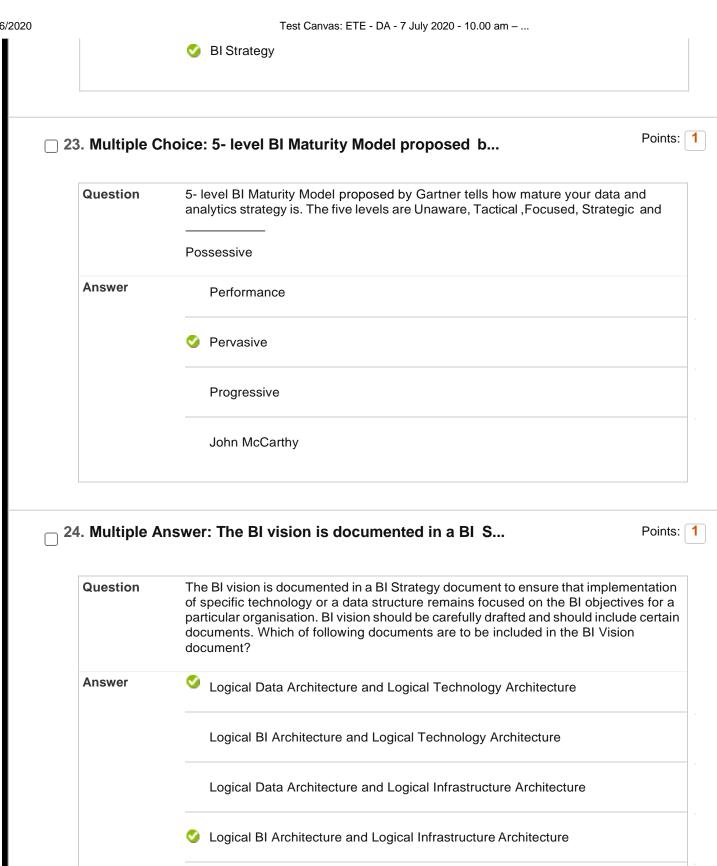
	Advance Analysis
). Multiple C	Choice: 4: The principle ofstates that th
Question	The principle ofstates that things which share visual characteristics such a shape, size, color, texture, value or orientation will be seen as belonging together.
Answer	Similarity
	Proximity
	Closure
	Continuity
Multiple Cho	oice: 5: A balanced scorecard is a
Multiple Che ormance	
ormance	A balanced scorecard is a performance metric used in strategic management to identify and improve various internal functions of a business and their resulting external outcomes. The four perspectives of a traditional balanced scorecard are
ormance Question	A balanced scorecard is a performance metric used in strategic management to identify and improve various internal functions of a business and their resulting external outcomes. The four perspectives of a traditional balanced scorecard are Financial, Internal Process, Learning and Growth and
ormance Question	A balanced scorecard is a performance metric used in strategic management to identify and improve various internal functions of a business and their resulting external outcomes. The four perspectives of a traditional balanced scorecard are Financial, Internal Process, Learning and Growth and Technical
ormance Question	A balanced scorecard is a performance metric used in strategic management to identify and improve various internal functions of a business and their resulting external outcomes. The four perspectives of a traditional balanced scorecard are Financial, Internal Process, Learning and Growth and Technical Functional

Question	
	Identify the component from the following given points
	 It lets users adjust conditions on the dashboard and view the results.
	 Conditions are altered by interactive components.
	 It includes one or more input component and one or more output component
Answer	✓ What-if scenarios
	Alerts
	Display Media
	Risk
3. Multiple C	Poin Poin
Question	Which of the following are applicable to Gestalt Principles of visual perception to
	dashboards?
Answer	Similarity, Continuity, Proximity
	Proximity, Minimality, Continuity
	Similarity, Minimality, Enclosure
	Closure, Differ, Connection
4. Multiple C	Point
4. Multiple C	Point Choice: Which chart shows the relative shares Which chart shows the relative shares compared to a certain total, for example, relative share of revenue for a product compared to total revenue.
-	Which chart shows the relative shares compared to a certain total, for example,
Question	Which chart shows the relative shares compared to a certain total, for example, relative share of revenue for a product compared to total revenue.

Radar chart Points: 1 ☐ 15. Multiple Choice: The display media plays a vital role ... Question The display media plays a vital role to arrange related business information. Several display medias are used with the dashboard. Which display media is used to show the Visualization of alerts or status (e.g. on/off) on dashboard? **Answer** Graphs **Images** Icons Text Points: 1 ☐ 16. Multiple Choice: 5: What are defined in the report in ord... Question What are defined in the report in order to make visible impression to the business user when the report is run? **Answer** Conditions Calculations Schedule Both a and b Points: 1 ☐ 17. Multiple Choice: This is an information management too... Question This is an information management tool that visually tracks, analyzes and displays key performance indicators (KPI), metrics and key data points to monitor the health of a business, department or specific process. This tool is designed for ongoing monitoring of specific activities. **Answer Business Metric**

	✓ Dashboard
	Scorecard
3. Multiple C	Choice: Great designers understand the powerf
Question	Great designers understand the powerful role that psychology plays in visual perception. In this regard, Gestalts have laid down certain principles. Which princip of Gestalt states that things which are closer together will be seen as belonging together.
Answer	Proximity
	Closure
	Similarity
	Connection
	Choice: The display media plays a vital role Police: The display media plays a vital role to arrange related business information for
	The display media plays a vital role to arrange related business information, for
Question	example. arranging data as tables or geographically in maps. In this situation, whic display media amongst the many available appears as the best option to use?
-	example. arranging data as tables or geographically in maps. In this situation, which
Question	example. arranging data as tables or geographically in maps. In this situation, which display media amongst the many available appears as the best option to use?
Question	example. arranging data as tables or geographically in maps. In this situation, which display media amongst the many available appears as the best option to use? Organizers
Question	example. arranging data as tables or geographically in maps. In this situation, which display media amongst the many available appears as the best option to use? Organizers Icons

	summed under two headings - Organizational culture and Organizational structure. The organizational structure is mostly aligned with the company's
Answer	System
	Business Policies
	All of the above
Multiple C	Choice: Dictatorship, Anarchy,and
. Manapic C	and
Question	Dictatorship, Anarchy,and Collaboration are the stages that describe different aspects of Business Intelligence maturity in ASUG Model.
Answer	Standards and Processes
	Governance
	✓ Democracy
	Information and Analytics
	Information and Analytics
. Multiple C	Information and Analytics Choice:is blueprint/roadmap that ena
. Multiple C	Dai
-	Choice:is blueprint/roadmap that ena Poiis blueprint/roadmap that enables businesses to measure performance, s competitive advantages and use data mining and statistics to drive businesses
Question	Choice:is blueprint/roadmap that ena is blueprint/roadmap that enables businesses to measure performance, s competitive advantages and use data mining and statistics to drive businesses towards success.

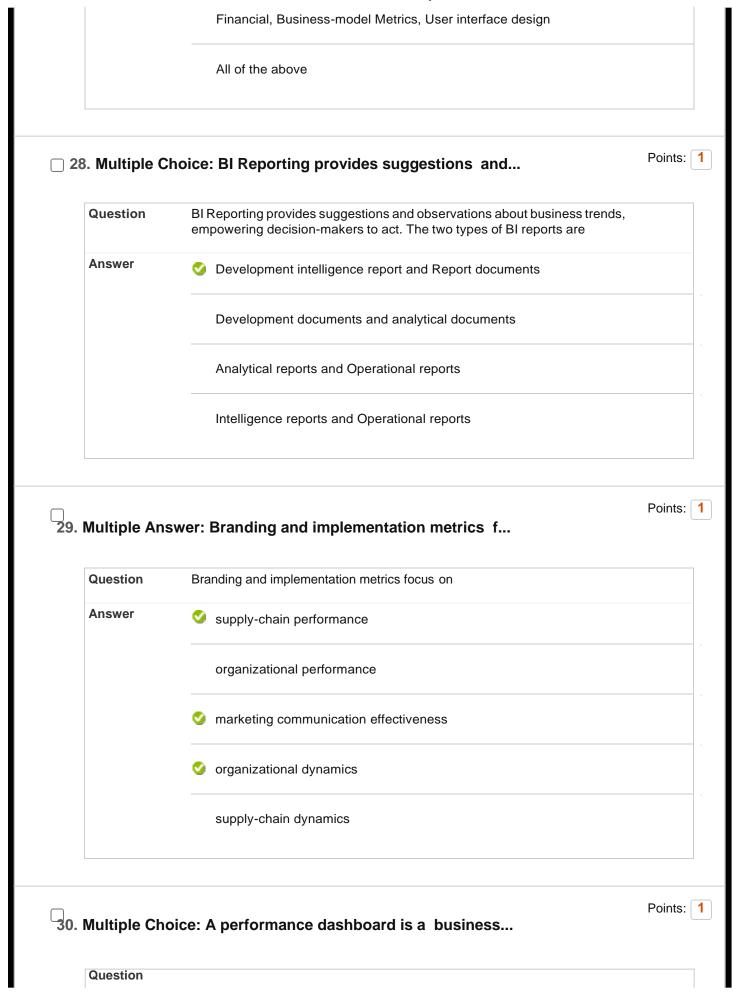


25. Multiple Choice: Business company is involved in BI pr...

Points:

Logical Technology Architecture and Logical BI Infrastructure

	Business company is involved in BI project. To be on a safer side the company decides to prepare a Plan B so that in case of any issues the project can be brought back on track and performing. This plan is often used by company as an alternate plan. Which plan the company decides to prepare in this situation.
Answer	Project Plan
	Avoidance Plan
	Mitigation Plan
	Contingency plan
6. Multiple C	Choice: The Proof-of-Concept can h The Proof-of-Concept can help to reduce or eliminate the risks associated with requirements whether working with a new BI technology, asset, or data source. However, there are certain elements that Proof of Concept should includeProof of
Answer	Concept includes which of the following? Creating Logical System design and database design
	Creating Logical database design and data models
	Creating Logical System design, database design and data models
	Creating Logical System design and data models
⁷ . Multiple C	Choice: Rayport-Jaworski (RJ) is th
7. Multiple C	Point Rayport-Jaworski (RJ) is th Rayport-Jaworski (RJ) is the Performance Dashboard and is a business management tool that will allow a business to keep track of all aspects of their daily activity. It is intended to reflect the health of the business. It comprises of several steps. The critical steps of Rayport-Jaworski (RJ) performance Dashboards are
-	Rayport-Jaworski (RJ) is the Performance Dashboard and is a business management tool that will allow a business to keep track of all aspects of their daily activity. It is intended to reflect the health of the business. It comprises of several steps. The



	Test Canvas: ETE - DA - 7 July 2020 - 10.00 am
	A performance dashboard is a business management tool that will allow a business to keep track of all aspects of their daily activity. Which dashboard intends to reflect the health of the business?
Answer	Strategic Dashboard
	Analytical Dashboard
	Operational Dashboard
	☑ RJ Performance Dashboard
1. Multiple Ch	Points: 1 oice: Q10: What are defined in the report in
Question	What are defined in the report in order to make visible impression to the business user when the report is run?
Answer	✓ Conditions
	Calculations
	Schedule
	Both a and b
-	Points: 1 oice: Q6: This helps firms' measure business
e	This helps firms' measure business performance using both financial and non-financial

32. pe.

data Answer KPI Metric

Multiple Choice: Q6: The four perspectives of a traditiona Question The four perspectives of a traditional balanced scorecard are Financial, Interna Process, Learning and Growth and Customers. Among the four perspectives, wh perspective says - To achieve our vision how will we sustain our ability to change improve? Answer Financial Customers Internal Business Process ✓ Learning and Growth	Ans	estion	The four perspectives of a traditional balanced scorecard are Financial, Internal Process, Learning and Growth and Customers. Among the four perspectives, which perspective says - To achieve our vision how will we sustain our ability to change ar improve? Financial Customers Internal Business Process
Multiple Choice: Q6: The four perspectives of a traditiona Question The four perspectives of a traditional balanced scorecard are Financial, Interna Process, Learning and Growth and Customers. Among the four perspectives, wh perspective says - To achieve our vision how will we sustain our ability to change improve? Answer Financial Customers Internal Business Process ✓ Learning and Growth Multiple Choice: Q3: In which report, you can focus data Question In which report, you can focus data on using the Summary or Detail filter Answer Cross-tab Map Dimensional	Ans	estion	oice: Q6: The four perspectives of a traditiona The four perspectives of a traditional balanced scorecard are Financial, Internal Process, Learning and Growth and Customers. Among the four perspectives, which perspective says - To achieve our vision how will we sustain our ability to change ar improve? Financial Customers Internal Business Process Learning and Growth
Multiple Choice: Q6: The four perspectives of a traditiona Question The four perspectives of a traditional balanced scorecard are Financial, Interna Process, Learning and Growth and Customers. Among the four perspectives, wh perspective says - To achieve our vision how will we sustain our ability to change improve? Answer Financial Customers Internal Business Process ✓ Learning and Growth Multiple Choice: Q3: In which report, you can focus data Question In which report, you can focus data on using the Summary or Detail filter Answer Cross-tab Map Dimensional	Ans	estion	oice: Q6: The four perspectives of a traditiona The four perspectives of a traditional balanced scorecard are Financial, Internal Process, Learning and Growth and Customers. Among the four perspectives, which perspective says - To achieve our vision how will we sustain our ability to change ar improve? Financial Customers Internal Business Process Learning and Growth
Question The four perspectives of a traditional balanced scorecard are Financial, Interna Process, Learning and Growth and Customers. Among the four perspectives, wh perspective says - To achieve our vision how will we sustain our ability to change improve? Answer Financial Customers Internal Business Process Internal Business Process In which report, you can focus data Multiple Choice: Q3: In which report, you can focus data F Question In which report, you can focus data on using the Summary or Detail filter Answer Cross-tab Map Dimensional	Ans	estion	The four perspectives of a traditional balanced scorecard are Financial, Internal Process, Learning and Growth and Customers. Among the four perspectives, which perspective says - To achieve our vision how will we sustain our ability to change are improve? Financial Customers Internal Business Process Learning and Growth
Process, Learning and Growth and Customers. Among the four perspectives, wherspective says - To achieve our vision how will we sustain our ability to change improve? Answer Financial Customers Internal Business Process Learning and Growth Multiple Choice: Q3: In which report, you can focus data Question In which report, you can focus data on using the Summary or Detail filter Answer Cross-tab Map Dimensional	Ans	swer	Process, Learning and Growth and Customers. Among the four perspectives, which perspective says - To achieve our vision how will we sustain our ability to change ar improve? Financial Customers Internal Business Process Learning and Growth
Customers Internal Business Process Learning and Growth Multiple Choice: Q3: In which report, you can focus data Question In which report, you can focus data on using the Summary or Detail filter Answer Cross-tab Map Dimensional	. Mul		Customers Internal Business Process Learning and Growth
Internal Business Process Learning and Growth Multiple Choice: Q3: In which report, you can focus data Question In which report, you can focus data on using the Summary or Detail filter Answer Cross-tab Map Dimensional	•		Internal Business Process Learning and Growth
Multiple Choice: Q3: In which report, you can focus data Question In which report, you can focus data on using the Summary or Detail filter Answer Cross-tab Map Dimensional	•		✓ Learning and Growth
Multiple Choice: Q3: In which report, you can focus data Question In which report, you can focus data on using the Summary or Detail filter Answer Cross-tab Map Dimensional	•		
Multiple Choice: Q3: In which report, you can focus data Question In which report, you can focus data on using the Summary or Detail filter Answer Cross-tab Map Dimensional			Poir
Multiple Choice: Q3: In which report, you can focus data Question	•		Poir
Multiple Choice: Q3: In which report, you can focus data Question In which report, you can focus data on using the Summary or Detail filter Answer Cross-tab Map Dimensional	•		Poir
Question In which report, you can focus data on using the Summary or Detail filter Answer Cross-tab Map Dimensional	•	tiple Che	oice: Q3: In which report, you can focus data
Answer Cross-tab Map Dimensional	0	-	
Map Dimensional	Que	estion	In which report, you can focus data on using the Summary or Detail filter
Dimensional	Ans	swer	Cross-tab
			Мар
			Dimensional
			✓ Relational

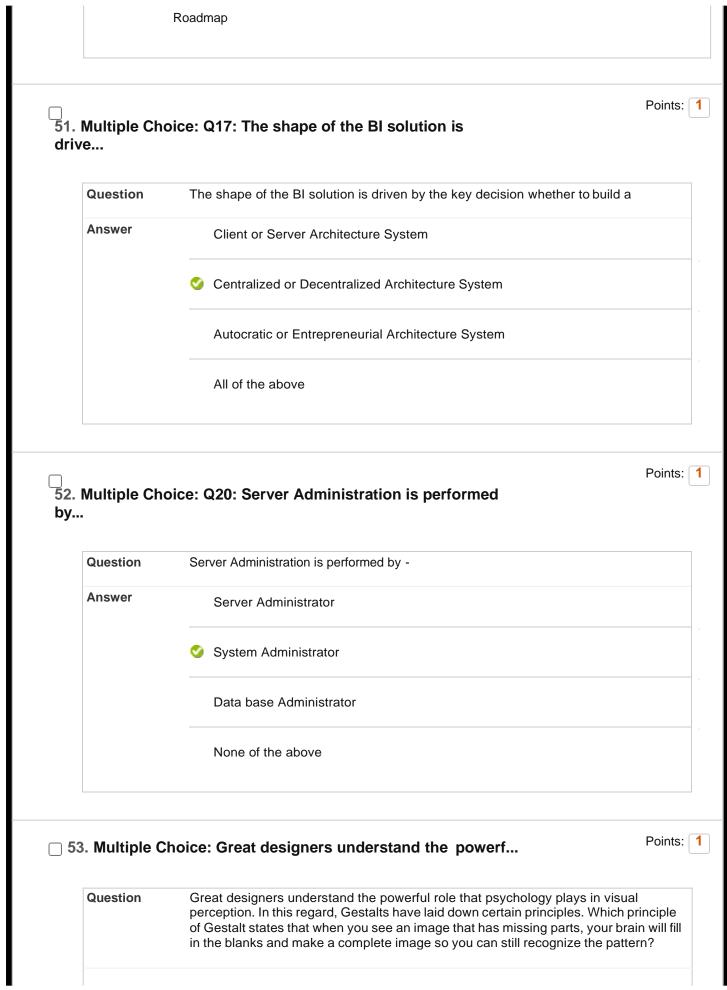
Answer	Pillars
	✓ Legs
	Levels
	Stages
Multiple Ch	Pooice: Q1:are often used during strategic
Question	are often used during strategic planning to make sure the company's efforts aligned with overall strategy and vision.
Answer	
	Dashboard
	KPI
	Metric
	Tiolog. What are difficult assets for on int
. Multiple C Question Answer	What are critical assets for oil lift in modern day oil and gas extraction technologies
Question	What are critical assets for oil lift in modern day oil and gas extraction technologies that employ directed and horizontal drilling techniques?
Question	What are critical assets for oil lift in modern day oil and gas extraction technologie that employ directed and horizontal drilling techniques? Fuel pumps

Question	The Roof of Organization Transformation for an Oil And Gas structure comprises
Answer	
	Processes
	Systems
	Communication
. Multiple A	Answer: Identify the primary Use Cases for IB
Question	Identify the primary Use Cases for IBM smarter asset management for Oil and Ga
Answer	
	Advanced Analytics
	Core Asset Analytics
	Turnaround Management
	Turnaround Analytics Management
. Multiple C	Choice: Businesses often have to follow backu Businesses often have to follow backup data strategy as the data happens to be
•	noice: Businesses often have to follow backu
•	Businesses often have to follow backun. Businesses often have to follow backup data strategy as the data happens to be various back up types are available which are chosen by companies as per the requirement. If the company focuses on its following requirements then which backun.

	Partial	
	All of the above	
3. Multiple <i>F</i>	Answer: Types of BI expanded analytics are /	Poir
Question	Types of BI expanded analytics are	
Answer	Descriptive analytics	
	Text analytics	
	Image analytics	
	Predictive analytics	
	✓ Text Mining	
-	Choice: The shape of the BI solution is drive The shape of the BI solution is driven by the key decision whether to build a	Poi
4. Multiple C Question Answer	The shape of the BI solution is driven by the key decision whether to build a	Poir
Question	·	Poi
Question	The shape of the BI solution is driven by the key decision whether to build a Client or Server Architecture System	Poi
Question	The shape of the BI solution is driven by the key decision whether to build a Client or Server Architecture System Centralized or Decentralized Architecture System	Poi
Question	The shape of the BI solution is driven by the key decision whether to build a Client or Server Architecture System Centralized or Decentralized Architecture System Autocratic or Entrepreneurial Architecture System	Poi

	Democratic
	Sentrepreneurial
	Automatic
	Innovative
. Multiple C	Choice: Under which BI Project tasks you form
Question	Under which BI Project tasks you formalize things - how you plan to identify and prioritize BI Iterations.
Answer	Task 1
	☑ Task 4
	Task 2
	Task 3
. Multiple C	Choice: 9: In well Logging the seismic correlati
. Multiple C	Proce: 9: In well Logging the seismic correlati In well Logging the seismic correlations are handled by
Question	In well Logging the seismic correlations are handled by
Question	In well Logging the seismic correlations are handled by GeoLogists

stl	
Question	The organizational structure is mostly aligned with the company's
Answer	System
	✓ Culture
	Business Policies
	All of the above
	Р
Multiple	Choice: Q15: BI architecture alternatives focuses
Question	BI architecture alternatives focuses on following -
Question Answer	BI architecture alternatives focuses on following - Hardware
	-
	Hardware
	Hardware Data Management
	Hardware Data Management End User tools
Answer	Hardware Data Management End User tools
Answer	Hardware Data Management End User tools All of the above
Answer	Hardware Data Management End User tools All of the above Choice: Q16: What provides institutional
Answer . Multiple Question	Hardware Data Management End User tools ✓ All of the above Pe Choice: Q16: What provides institutional What provides institutional leadership and direction for the support and development of be BI capability in line with the BI Strategy?



	Proximity
	Similarity
	Connection
I. Multiple C	Choice: Business Goals can be categorized as
Question	Business Goals can be categorized as Analytical, Operational and Strategical. Company often uses tools that can measure progress towards meeting these goals. Scorecards is one tool used for the purpose. Amongst the various goals available, Scorecards are designed to measure progress towards meeting a specific goal. Identify the goal from the options given.
Answer	Analytical business goals
	Operational business goals
	Strategic business goals
	All of the above
5. Multiple C	Choice: This is an information management too Poir This is an information management tool that visually tracks, analyzes and displays leading to the content of the co
	performance indicators (KPI), metrics and key data points to monitor the health of business, department or specific process. This tool is designed for ongoing monitor of specific activities.
	Business Metric
Answer	
Answer	Business Query
Answer	Business Query One Dashboard

Question	is the process of verifying that a user is a bonafide user. This is done with us credentials (a user name and password) that are stored in a secured authentication source. If the credentials are valid, the user is granted access.
Answer	Authentication
	Authorisation
	Content integrity
	Information Security
	Poi
	oice: Q57:is the most common process
Multiple Chd Question	is the most common process is the most common process used when backing up a system's files. Due to time needed to run, this backup is only run once a week leaving recently changed new files lost forever.
d	is the most common process used when backing up a system's files. Due to time needed to run, this backup is only run once a week leaving recently changed
d Question	is the most common process used when backing up a system's files. Due to time needed to run, this backup is only run once a week leaving recently changed new files lost forever.
d Question	is the most common process used when backing up a system's files. Due to time needed to run, this backup is only run once a week leaving recently changed new files lost forever. Incremental Backup
d Question	is the most common process used when backing up a system's files. Due to time needed to run, this backup is only run once a week leaving recently changed new files lost forever. Incremental Backup High Speed System Backup
d Question	is the most common process used when backing up a system's files. Due to time needed to run, this backup is only run once a week leaving recently changed new files lost forever. Incremental Backup High Speed System Backup Partial Backup
d Question Answer	is the most common process used when backing up a system's files. Due to time needed to run, this backup is only run once a week leaving recently changed new files lost forever. Incremental Backup High Speed System Backup Partial Backup

There are three primary Use Cases for IBM smarter asset management for Oil and Gas. The given functions belong to which use case · Anticipate Asset failure before they occur Identify reasons for failure Identify maintenance schedules and part inventories **Answer** Core Asset Management **Advanced Analytics Turnaround Management Turnaround Analytics Management** Points: 1 59. Multiple Choice: Q59: The house for the Organization Transf... Question The house for the Organization Transformation for an oil and gas comprises of 5 rooms. Which room of the house focuses on two parameters Internal External **Answer** People **Processes** Systems Communication Points: 1 60. Multiple Answer: Q60: The Asset Analytics for Rotational Eq... Question The Asset Analytics for Rotational Equipment in Oil and Gas solution complements which IBM components offering, to support the business needs of asset-intensive industries that want to improve process efficiency and product quality, and lower operational risk. **Answer** IBM Maximo Asset Management

